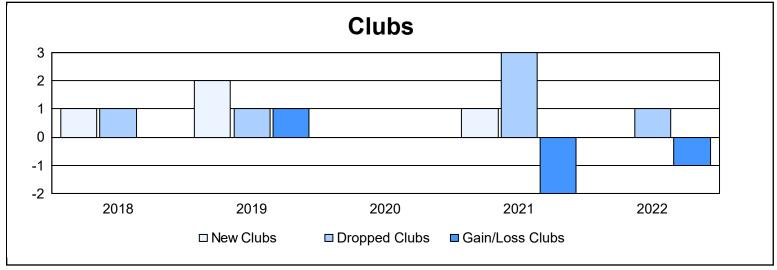
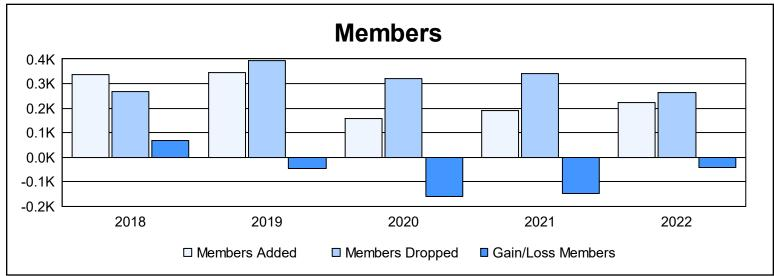
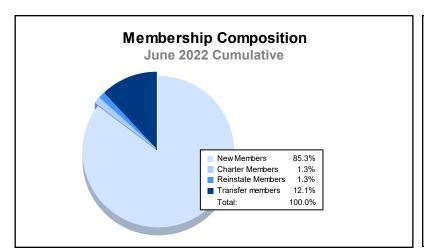
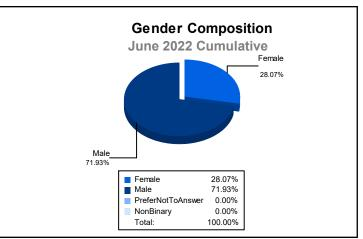
District 108 A As of June 2022 Cumulative

Year	New Clubs	Dropped Clubs	Gain/ Loss Clubs	New Members	Charter Members	Reinstate Members	Transfer Members	Total Member Added	Total Members Dropped	Gain/ Loss Members
2017-2018	1	1	0	284	42	7	4	337	268	69
2018-2019	2	1	1	231	66	24	24	345	393	-48
2019-2020	0	0	0	139	2	6	11	158	319	-161
2020-2021	1	3	-2	133	19	21	19	192	341	-149
2021-2022	0	1	-1	191	3	3	27	224	265	-41
Average	1	1	0	196	26	12	17	251	317	-66









MBR0065 Page 2 of 2 3/8/2023 9:27:06AM